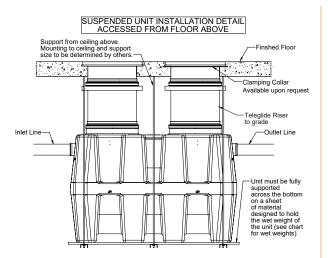
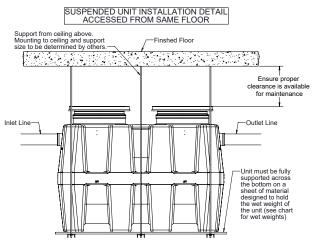
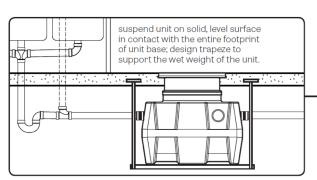
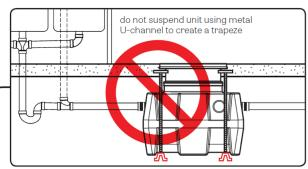


SUSPENDED UNIT INSTALLATION INSTRUCTIONS



















OIL SEPARATOR

UNIT	WET WEIGHT (lbs)
15	153
25	206
35	394
50	567
75	1047
100	2315

CB-S				CB-G
UNIT	WET WEIGHT (lbs)		UNIT	WET WE
50	567		50	6
125	1047		125	11
275	2315			

AARDVARK™

UNIT	WET WEIGHT (lbs)
SMALL	167
MEDIUM	400
LARGE	580
X-LARGE	1060

LAB BASIN™

UNIT	WET WEIGHT (lbs)
15	153
25	206
35	394
50	567
125	1047
275	2315

PS-S

WET WEIGHT (lbs)

155

210

400

575

1057

2355

UNIT

25

35

50

75

100

UNIT	WET WEIGHT (lbs)
50	662
125	1130

BIO BASIN

UNIT	WET WEIGHT (lbs)
275	2315

MARKET SPECIFIC

UNIT	WET WEIGHT (lbs)
CB-50-SFL	633
CB-125-SFL	1107
CB-275-SFL	2419
FLI-125	1047
FLI-275	2415
OCT-50	543
OCT-125	1047
OCT-275	2315
SI-UPC-1016	1047